

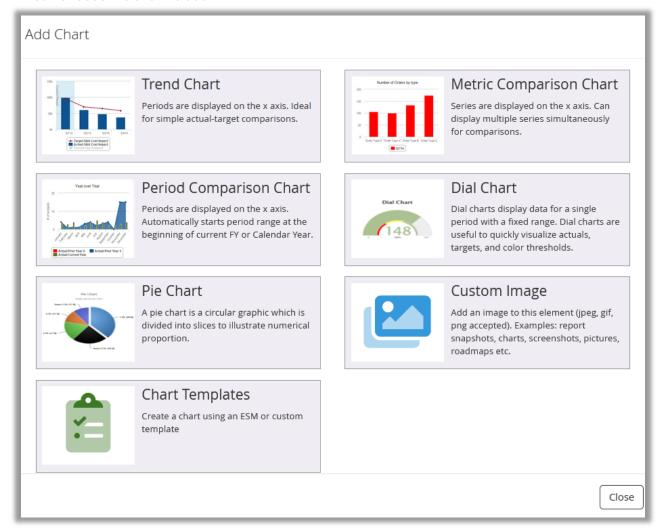
## Release Notes ESM 9.7.5.2

The latest release of the ESM suite has numerous advancements to improve the useability of charts in the application. The release decreases the steps users go through when adding charts, simplified the chart setup, clarifies chart names, and improves using chart templates.

## Release 9.7.5.2 (26-09-2024) Overview

The core functionality improvements in this release relate to an overhaul the process of setting up charts. These are the five key changes to the user experience:

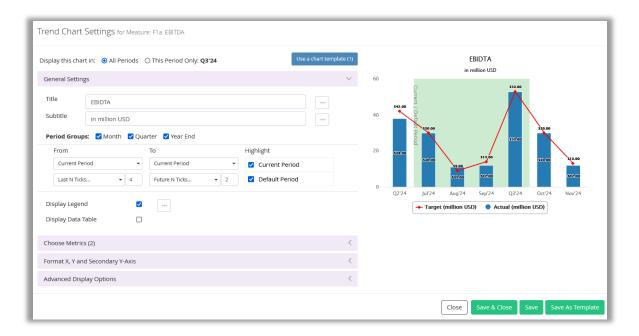
1. **Improved process of adding charts:** We removed a step when adding a chart to make the process simpler and faster. After selecting add chart, this window will pop up, where you can choose the chart to add.



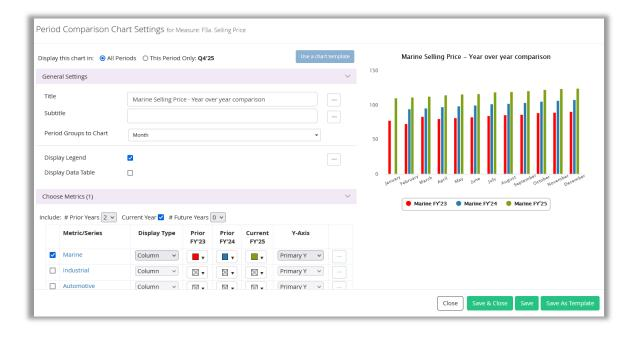
2. **Nomenclature changes:** To clarify what gets displayed in the charts, we made the following name changes:

Previous Chart Name	New Chart Name
Standard Data Chart	Trend Chart
Inverted Standard Chart	Metric Comparison Chart
Year Over Year Chart	Period Comparison Chart
Image Chart	Custom Image

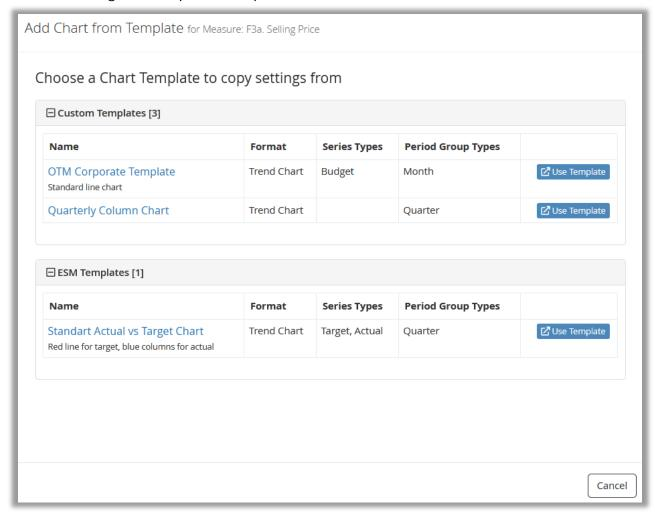
3. **Simplified, repeatable setup options:** Setting up charts now follows a similar patter for each of them, consisting of General Settings, Choose Metrics, Formatting, and Advanced Options. This makes the setup not only repeatable between charts, but also follows a process found in many other places of the application.



4. **Period Comparison Charts** (Formerly Year-over-year Charts): Added ability to configure specific metrics and periods in the chart, that allows for more flexibility in creating period comparison charts.



**5. Improved method of managing chart templates:** A simpler method of creating, managing, and using chart templates for rapid creation of new charts.



Feel free to reach out to your ESM account manager if you have any questions. We hope you like the changes.

Thanks!